


Session 3:

Exploring the many uses of AI art







Our group in Facebook:


"The Prompeteers"












Prompt:

A colouring book page, black and white, of a lion in a forest, looking very happy






Step 1: Typical image "aspect ratio":

9:20






Generate image in Leonardo.ai


(Or Midjourney, etc.)



Send the image to your phone




For example, send an email to yourself



Or (iPhone) - use the Leonardo app





Creating "blurred" subject images






Midjourney:

Prompt 1:

mona lisa davinci style
--stop 15




Midjourney:

Prompt 2 (vary subtle):

A medieval room full of old books and manuscripts






Prompt:

A cozy living room with green sofas, modern art on the walls, and a light colour rug











Some logo styles:

Monogram Emblems Mascots 3D




Using Canva search for "stationary" templates



Bonus technique:

vectorizer.ai



For more design:

figma.com

